

RIPE Internet Measurements

Presentation of RIPE's tools, methodologies and datasets

To Inform and Inspire





RIPE and the RIPE NCC







RIPE Community



- Started in 1989 by researchers in Europe
- Technical coordination of IP network
- Volunteers, no legal structure
- Open to everybody
 - Meetings
 - Working Groups
 - Mailing lists
- Collaboration and coordination



RIPE Working Groups



- Anyone can join the discussion
 - On mailing lists
 - At RIPE meetings (in-person and online)
 - Remote participation
- Read and/or subscribe
 - ripe.net/participate/ripe/wg
- Learning opportunities
- Please contribute!

Address Policy Working Group
Anti-Abuse Working Group
Connect Working Group
Cooperation Working Group
Database Working Group
DNS Working Group
Internet of Things Working Group
IPv6 Working Group
MAT Working Group
Open Source Working Group
RIPE NCC Services Working Group
Routing Working Group

The RIPE NCC



- Independent, not-for-profit, membership organisation
 - Funded by membership fees
- Distributing Internet resources as a Regional Internet Registry (RIR)
 - Policies decided by regional community
 - Through a neutral, impartial, open and transparent process
- Supporting the Internet through technical coordination

RIPE Database



- The RIPE Database contains registration information for networks in the RIPE NCC service region and related contact details.
- Some uses of the RIPE Database and its contents:
 - Providing accurate registration information of Internet number resources
 - Publishing routing policies by network operators
 - Facilitating coordination between network operators
- Uses the "whois" protocol, data is open

Regional Internet Registries (RIRs)





Get Involved



- RIPE meetings attendance support:
 - RACI programme, RIPE Fellowship, Diversity Task Force
- Other events organised by the RIPE NCC
 - Regional meetings, training courses, hackathons
- RIPE NCC's Community support
 - NOG support, Community Projects Fund
- RIPE Labs



We Collect a lot of Interesting Data!



- For the community, by the community
- For network operators
- Data collections:
 - RIPE Atlas: latencies and paths (how do packets experience the network)
 - -RIPE RIS : control plane (BGP)
 - "where should packets be routed"

Why Do We Collect Data?



- It's in our mission: "As a neutral source of information and knowledge, we actively contribute to a stable and innovative Internet."
- To measure is to improve





Seeing your Network from the Outside



- RIPE Atlas is a global, open, distributed Internet measurement platform, operated by the RIPE NCC
 - Consisting of thousands of devices (probes, anchors, VM, software probes)
 - Actively measuring Internet connectivity in real time
 - Open data available to the operators and research community
 - Ping, traceroute, DNS, TLS, NTP
 - Supports IPv4 and IPv6
 - February 2020: we launched software probes

RIPE Atlas Data Interfaces



- Data files, APIs, CLI
- Widgets, tools, code
- atlas.ripe.net/docs

APIs Manuals and References

- APIs Manual
- API keys Manual
- API Resources Reference
- Streaming API Reference
- Built-in Measurements Reference
- RIPE Atlas Daily Data Dumps

Contact RIPE Atlas



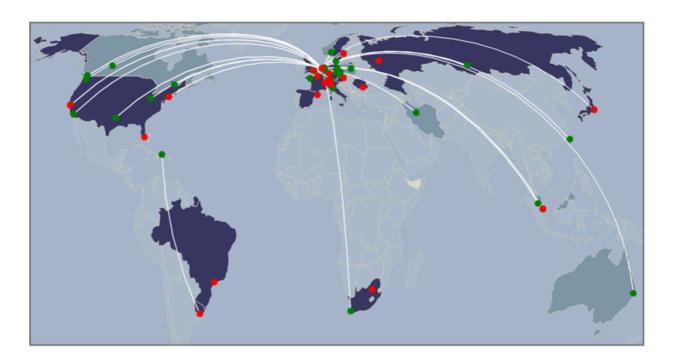
- Website
 - atlas.ripe.net
- Articles and updates
 - labs.ripe.net/atlas
- Mailing list for active users
 - ripe-atlas@ripe.net
- Questions
 - atlas@ripe.net
- Twitter
 - @RIPE_NCC and #RIPEAtlas



RIPE Routing Information Service



- RIS collects BGP routing data
 - Since 1999
 - From multiple viewpoints
- ris.ripe.net
- ris-users@ripe.net



BGP: Internet Traffic Control



- BGP makes Interdomain routing work
- Border routers: routers that receive explicit routing information for all of the Internet
- How do we monitor this traffic control?
- Listen in on this chatter at interesting places in the Internet

RIPE RIS Data Interfaces



- Data Files
- Streaming
- Widgets / APIs in RIPEstat

RIPEstat: Multi-perspective on IPs



- RIPEstat is a web-based interface that provides everything you ever wanted to know about IPs, AS Numbers and related information for hostnames and countries in one place.
- stat.ripe.net

Web-based interface

Using the web-based interface, you can see query results displayed in widgets (organised in tabs), compare results for different resources across different widgets, access the mobile site, and take advantage of personalised features for logged-in users.

Individual widgets

Widgets are interactive graphical and visual representations of data that can be embedded on other websites.

Data API

The RIPEstat Data API (Application Programming Interface) can be used to directly access RIPEstat data via your own scripts and programs.

Text service

The RIPEstat Text Service offers the CLI (Command Line Interface) access to RIPEstat data, either via standard CLI tools or our own program, available as open source code.

Mobile app (iOS)

3rd Party Tools

- CAIDA IODA
 - ioda.caida.org
- Internet Health Report
 - ihr.iijlab.net/ihr
- Artemis
 - bgpartemis.org
- BGP Alerter
 - github.com/nttgin/BGPalerter



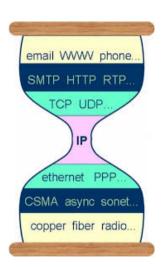
Measuring Websites

with RIPE Atlas

The Most Wanted Feature...



- By design, RIPE Atlas does not measure "application layer"
 - Operators are happy with transport/network layer
 - Ping, traceroute, DNS, TLS/SSL, NTP
- Users have been asking for HTTP measurements
- Due to <u>ethical reasons</u>, we decided:
 - to not target arbitrary websites with probes
 - that "standard" HTTP measurements are ONLY possible towards RIPE Atlas anchors



Ethical Reason: Protecting Hosts





Vesna Manojlovic and Emile Aben | 17 June 2020 | IMV 2020

Ethics in Tech



- Ethics in Network Measurements (RIPE Labs)
- Ethics in Technology (RIoT Summit, SHA2017)



Workaround: Using a TCP Ping



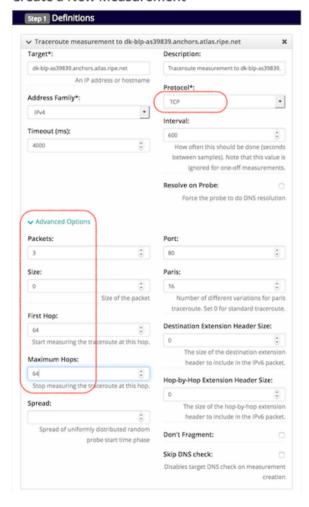
- Traceroute (TCP) to the targeted web server
 - Towards IP address: port 80
 - 3 packets; a packet size of zero
 - "maximum hops" = 64, initial time-to-live (TTL) = 64
 - Long enough for the first traceroute attempt to immediately reach the destination address
- Mimics the behaviour of the TCP handshake
 - That takes place when setting up an HTTP connection
- This measures the same network delays!
 - RTT turns out to be equivalent to HTTP connect times

How to: Web UI

- Go to Measurements
- Click on New msm
- Advanced options
- Add up to 1000 probes
- Choose one off
 - Or continuous / repeated
- Done!
 - You need to have credits



Create a New Measurement



Credit System



- Running your own measurements cost credits
 - Ping = 10 credits, traceroute = 20, etc.
- Why? Fairness and to avoid overload
- Limits: daily spending and # of measurement results
- How to get credits?
 - Generated by hosting a probe / anchor
 - Transferred from another user
 - Reclaiming a gift voucher

How to: Command Line (CLI)

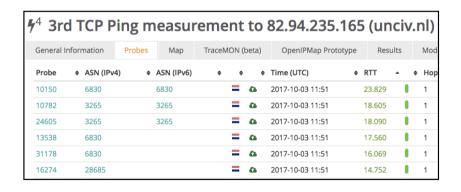


ripe-atlas measure traceroute --target 82.94.235.165 --protocol TCP --size 1 --first-hop 64 --max-hops 64 --port 80

- "—size" should actually be 0 (will be fixed soon)
 - Please help us by fixing it yourself, make a pull request!
- CLI tools:
 - Source: github.com/RIPE-NCC/ripe-atlas-tools/
 - Documentation: <u>ripe-atlas-tools.readthedocs.org</u>
 - Included in many Linux/BSD distributions

Results

- Reachability Map
- Colour-coded for latency
- List of probes and latencies
- Download as <u>JSON</u>





Detailed Technical Information



- For 68% of the probe/destination pairs, median values differ by less than 1ms
- Interdecile ranges differ by less than 6ms
- When compared to RTT of 100 milliseconds, a difference in spread of 5-15ms may still be acceptable to assess network performance
- https://labs.ripe.net/Members/wilhelm/measuring-your-web-server-reachabilitywith-tcp-ping

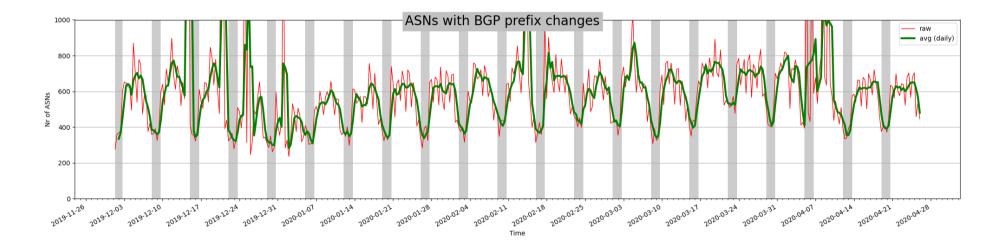


Internet Health

Routing and COVID-19



- Number of ASes with any type of origin change in BGP
 - No visible decrease in the number of changes



Routing and COVID-19

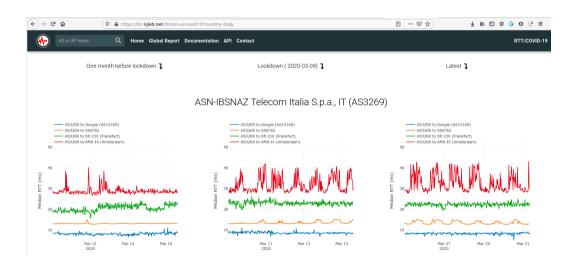


- Normal change pattern
- Periodic dips on Saturday and Sundays
- Stable BGP activity
- Operators take their responsibility and maintain their networks
- More on RIPE Labs

RIPE Atlas and COVID-19



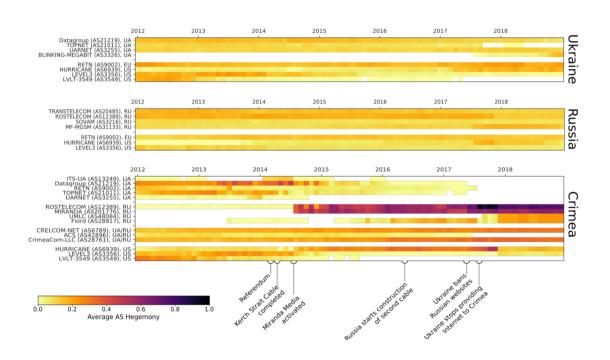
- Internet Health Report during COVID-19
 - Network Delays in Times of Corona (RIPE Labs)
 - Network Delays During National Lockdowns (IHR)
- Internet is keeping up!
- Delays in some locations



Internet in Crimea (Study)



- Sociological fieldwork and Internet measurement
- Read the <u>full study</u>



Country Reports



- SEE Region Country Report, April 2020
- Germany Country Report, November 201
- Dutch Routing, August 2019

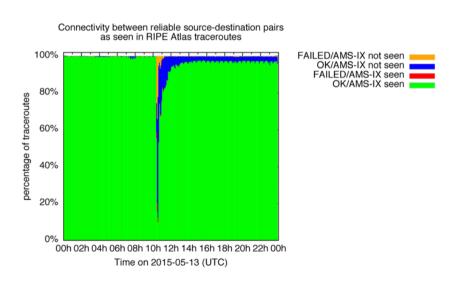


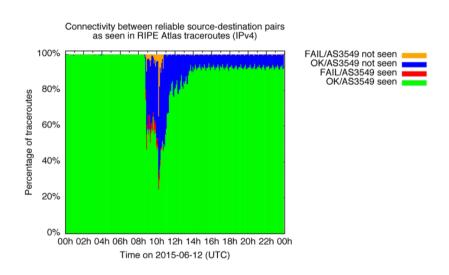


Outages at the Core: AMS-IX, Level 3



 Does the Internet Route Around Damage? A Case Study Using RIPE Atlas

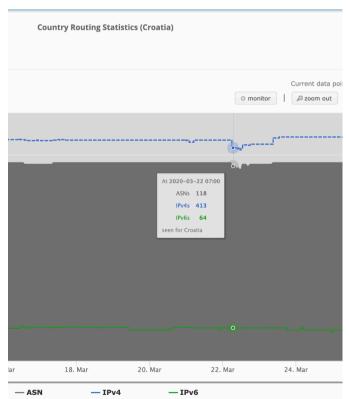


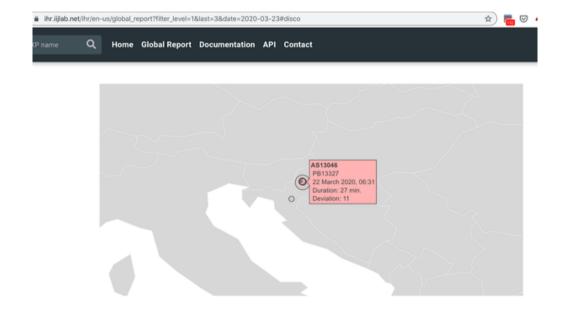


Croatian Earthquake, March 2020



After the Quake in Croatia

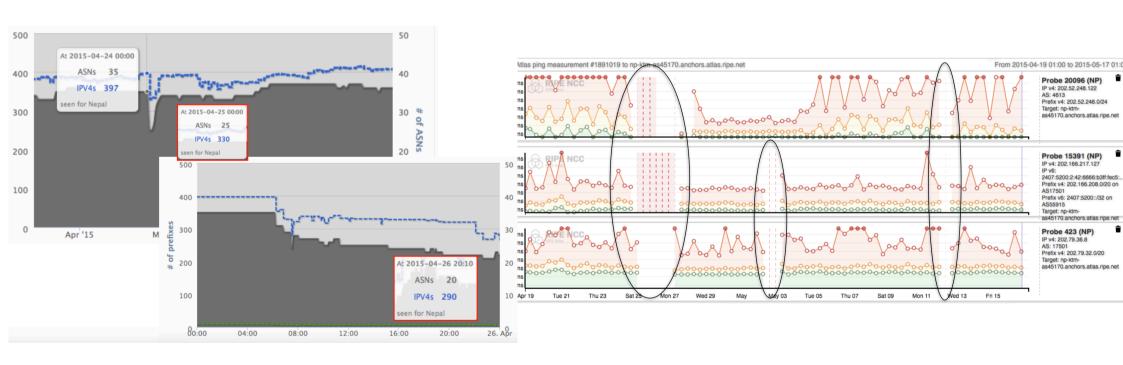




Earthquake in Nepal, April 2016



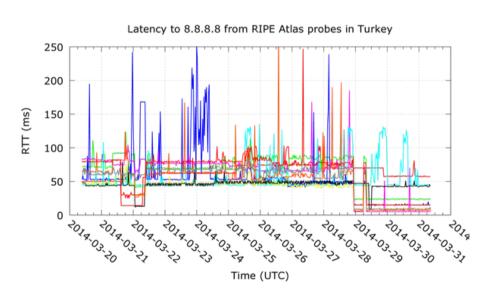
Using RIPE Atlas and RIPEstat to detect network outage events

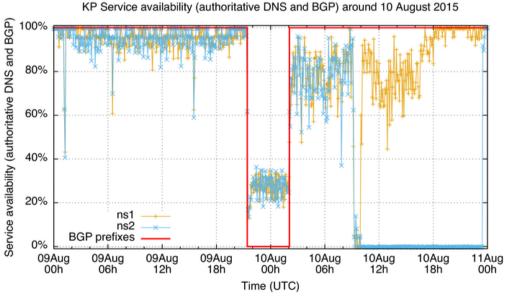


Country Events: .TR, .KP, .IR



- The Internet in North Korea Hanging by a Single Thread?
- Iran and K-root: The Rest of the Story
- A RIPE Atlas View of Internet Meddling in Turkey





Vesna Manojlovic and Emile Aben | 17 June 2020 | IMV 2020

43

Power Outage in Amsterdam



- Amsterdam Power Outage as Seen by RIPE Atlas
- RIPE Atlas Hackathon 2015 Discomo Team Visualises Netherlands Power Outage

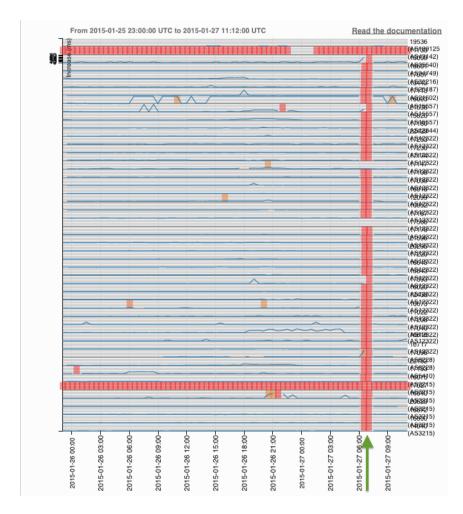


Map created by k astrikos

TWC, ASM-IX and Facebook Outages



- The AMS-IX Outage as Seen with RIPE Atlas
- #facebookdown? What Internet Measurement Data Shows
- Time Warner Cable Outage



Natural Disasters: Haiyan, Sandy, Pam 👌



- RIPE Atlas: Hurricane Sandy and How the Internet Routes Around Damage
- Typhoon Haiyan What we see in RIPEstat and RIPE Atlas
- Cyclone Pam and the Internet in Vanuatu






DNS Related

RIPE Atlas Measurements

Maps Based on DNS Measurements (\$\sqrt{2}\$)



- DNS Root Instances
- Comparative DNS Root RTT
- Root Server Performance



DNSMON



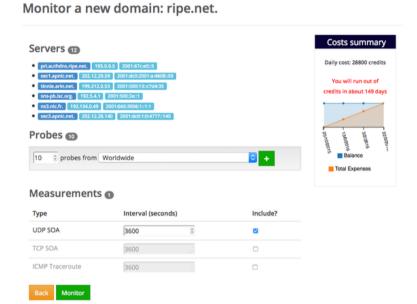
- From <u>anchors to ccTLDs</u>
- An Updated DNS Monitoring Service



Domain Mon



- Like "DNSMON", but
 - From probes
 - To second-level domains
- RIPE Atlas: DomainMON is Here



User Measurements Visualisations



- List of probes: sortable by RTT
- Map: colour-coded by RTT
- LatencyMON: compare multiple <u>latency trends</u>







Additional System and Global DNS Measurements



- Measuring random domains
- Measuring popular domains
 - New RIPE Atlas Root Zone DNS Measurements
- Instead of setting-up your own measurements, use the existing data!

DNS Measurements Analysis



- <u>DNS Censorship (DNS Lies) As Seen By RIPE Atlas</u> (Stéphane Bortzmeyer)
- Orange Blacklisting: A Case for Measuring Censorship (Stéphane Bortzmeyer, Oct 2016)
- Operator Level DNS Hijacking (Babak Farrokhi, Jul 2016)
- <u>Dissecting DNS Defenses During DDoS Attacks</u> (Giovane Moura, May 2018)

DNS Measurements Hackathon, April 2017



- Results of the DNS Measurements Hackathon
- DNS resolver hijack tester
 - Out of 6,700 probes, 113 were "suspicious" or "being weird",
- DNS Fingerprinting to identify hijacked resolvers
 - Top-5 countries were: VN, MG, IQ, ID and KR
- Data sets for researchers, Dec 2018



IXP Country Jedi

Does Internet Traffic Stay in a Country?

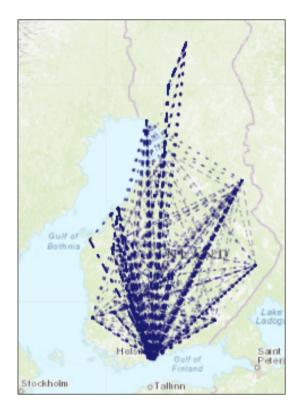


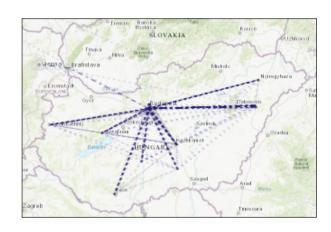
- Internet traffic paths (traceroutes) between RIPE Atlas probes in the same country to answer the following questions:
 - Do the paths take out-of-country detours?
 - Do we see Internet Exchange Points in the paths?
- Probe to probe
- User to user

IPv4 paths: Hungary, Bosnia, Finland



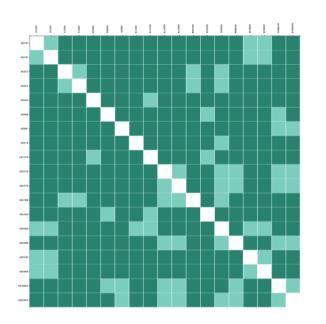


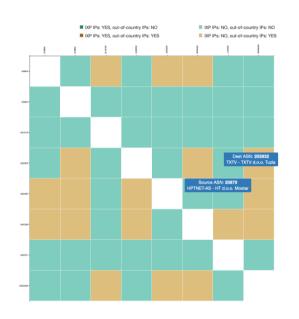


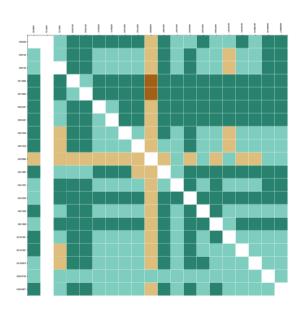


Slovenia, Bosnia, Serbia







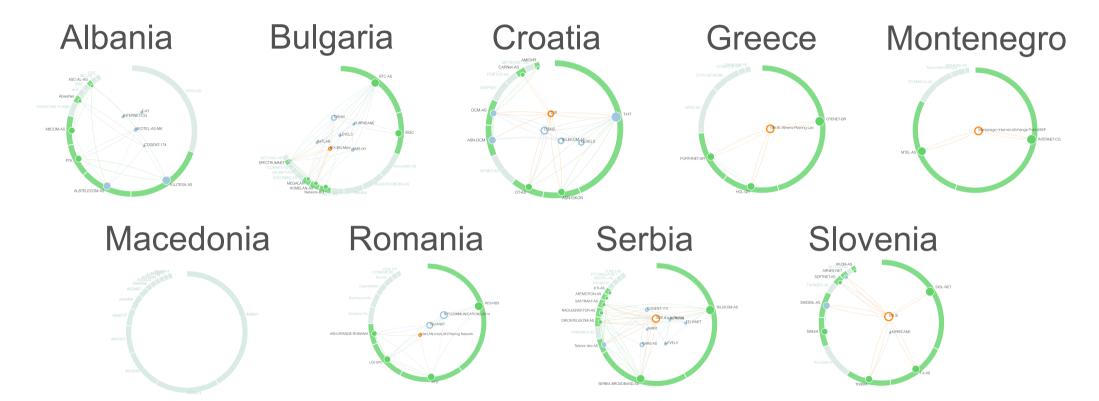


















BECHA@ripe.net emile.aben@ripe.net

Feedback



- What would you want to do with this data?
- What is missing?
- What could be easier?

Get Involved



- Use RIPE Atlas and RIS for your purposes: data analysis, network troubleshooting, investigative journalism
- Do scientific research and add your paper to the Wikipedia page
- Contribute to the code and community tools
- Add multi-lingual content / documentation on GitHub
- Sponsor a hackathon!
- Host a RIPE Atlas anchor or a (SW) probe
- Write a <u>RIPE Labs</u> article



With Great Power

Comes

Great Responsibility